ERSP

NY POPULATION 2

304.8

2021 CLARK COUNTY SCHOOL DISTRICT TOTAL ENROLLMENT

MEDIAN SALES PRICI

AMING REVENUE

## **CHALLENGES & OPORTUNITES** Southern Nevada Economy

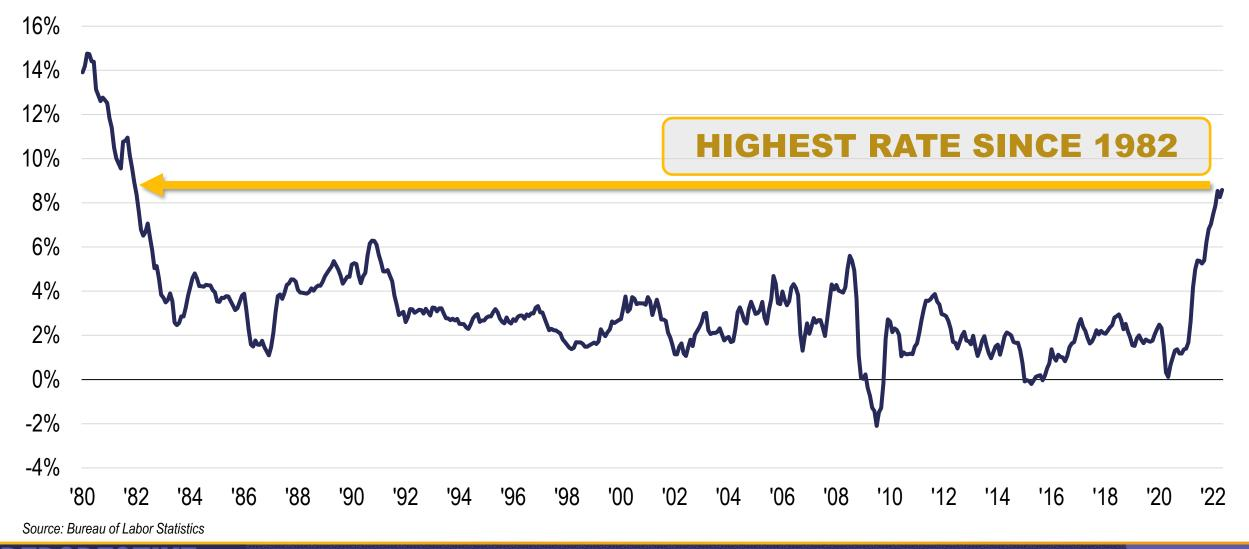


# 



## **Consumer Price Index**

#### United States | All Items



SOUTHERN NEVADA ECONOMY

APPLIED ANALYSIS

<u>CHALLENGES & OPPORTUNITIES</u>







Source: Bureau of Labor Statistics





## FEDERAL STIMULUS

2022



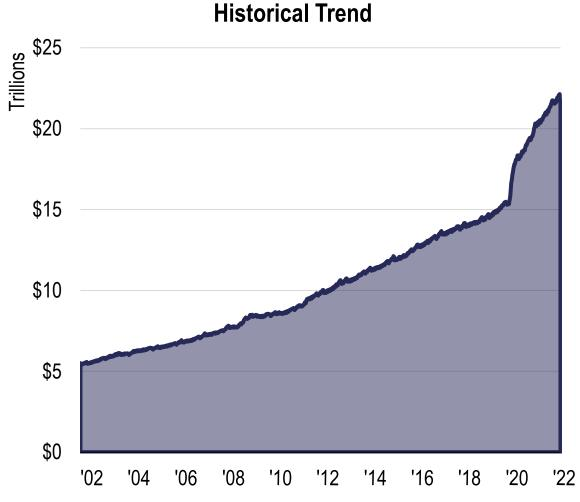


## SUPPLY Bottlenecks



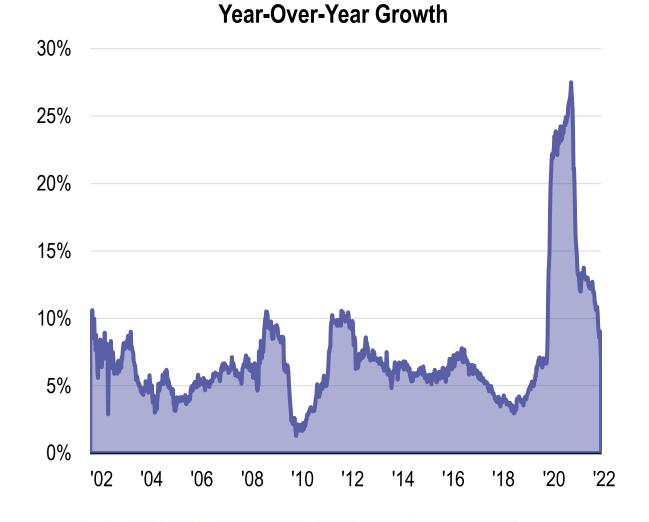
## **Money Supply**

#### United States | Weekly



<u>CHALLENGES & OPPORTUNI</u>

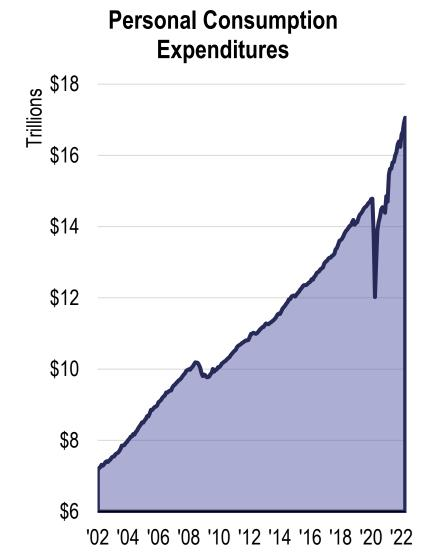
Source: Federal Reserve Bank of St. Louis



SOUTHERN NEVADA ECONOMY

APPLIED ANALYSIS

## **Consumer Behavior Trends**

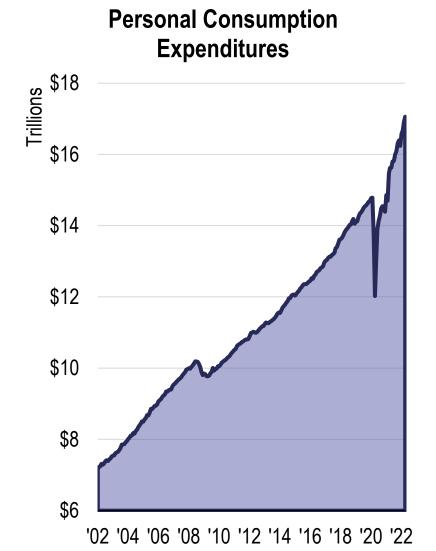


Source: U.S. Bureau of Economic Analysis and Board of Governors of the Federal Reserve System





## **Consumer Behavior Trends**

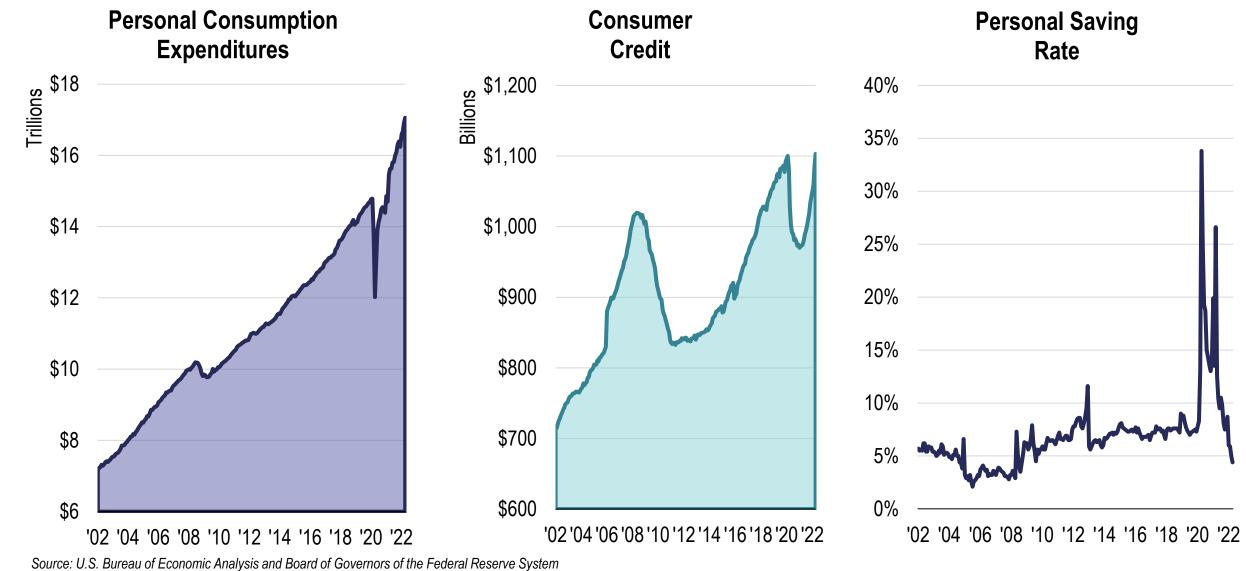


Source: U.S. Bureau of Economic Analysis and Board of Governors of the Federal Reserve System



APPLIED ANALYSIS

## **Consumer Behavior Trends**



SOUTHERN NEVADA ECONOMY

APPLIEI ANALYSI

## **Regular Gas Price**

#### **United States**



SOUTHERN NEVADA ECONOMY

APPLIED ANALYSIS

**CHALLENGES & OPPORTUNITIES** 

Source: U.S. Energy Information Administration

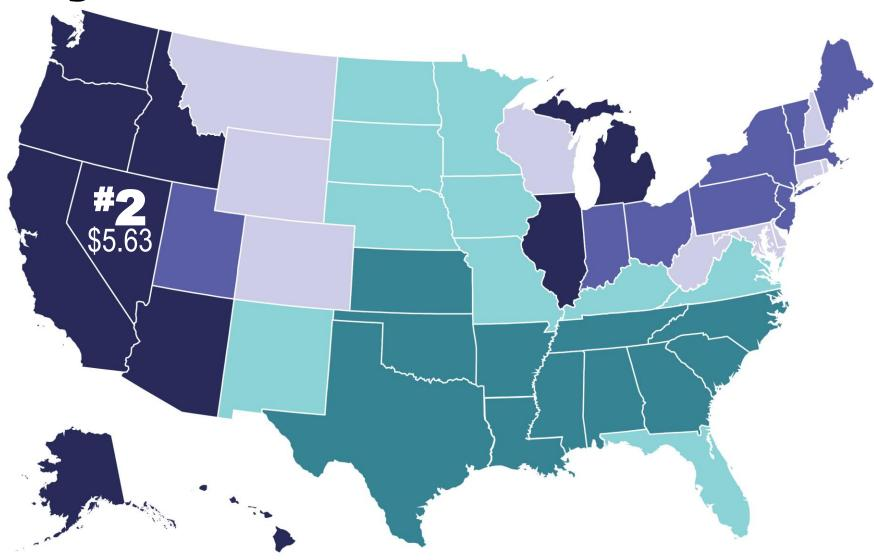
022

## **Gas Prices by State**

Today



022



Source: AAA



#### CHAIN 5 П Б 0 Ĭ 5 **D**S

2022



APPLIED ANALYSIS

# CHAIN AGES SUPPLY SHORT

2022





## OWELL RVE CHAIR RESERVE ROME FEDERAL Ш

2022

CHALLENGES & OPPORTUNITIES SOUTHERN NEVADA ECONOMY

Image Source: New York Magazine



# THE WALL STREET JOURNAL.

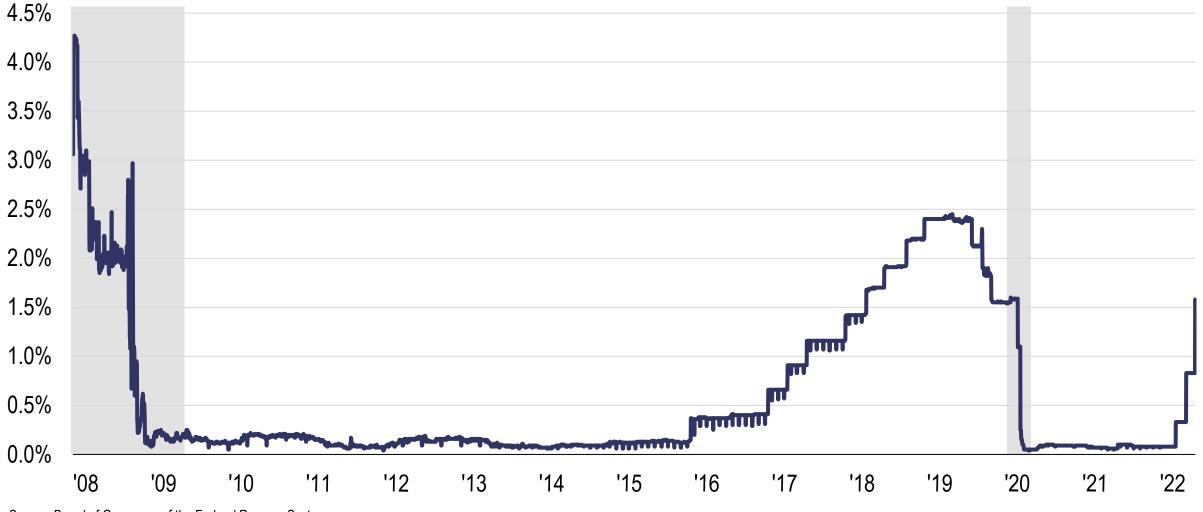
## FED RAISES RATES BY 0.75 PERCENTAGE POINT, LARGEST INCREASE SINCE 1994.

June 15, 2022 – The Wall Street Journal



## **Federal Funds Effective Rate**

#### United States | Daily



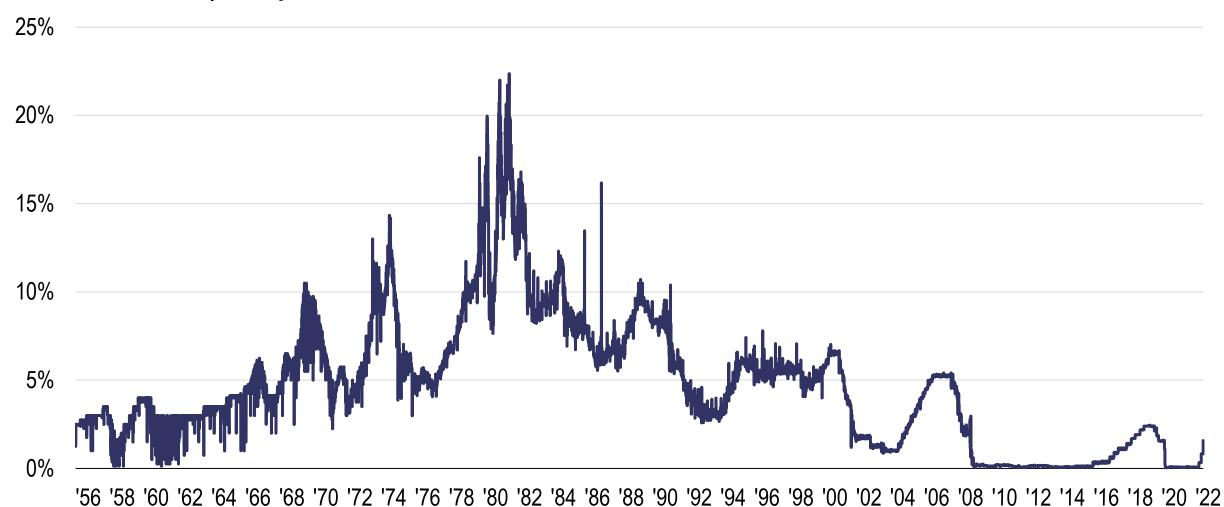
CHALLENGES & OPPORTUNITIES SOUTHERN NEVADA ECONOMY

Source: Board of Governors of the Federal Reserve System

APPLIED 🗡

## **Federal Funds Effective Rate**

#### United States | Daily



Source: Board of Governors of the Federal Reserve System







2022



## INTEREST RATES





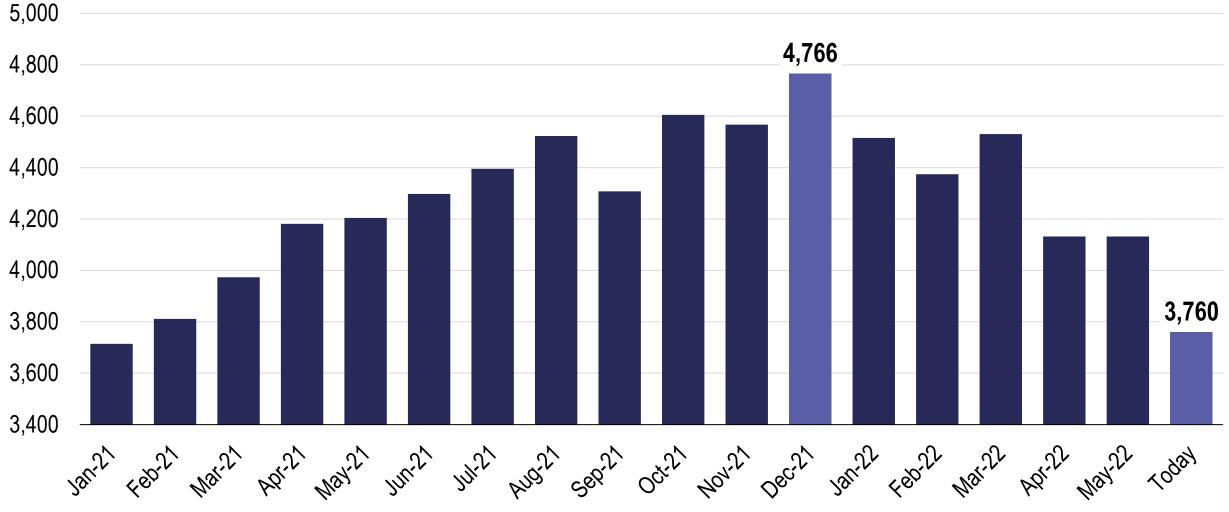






## S&P 500

#### **United States**



Source: Yahoo Finance

2022

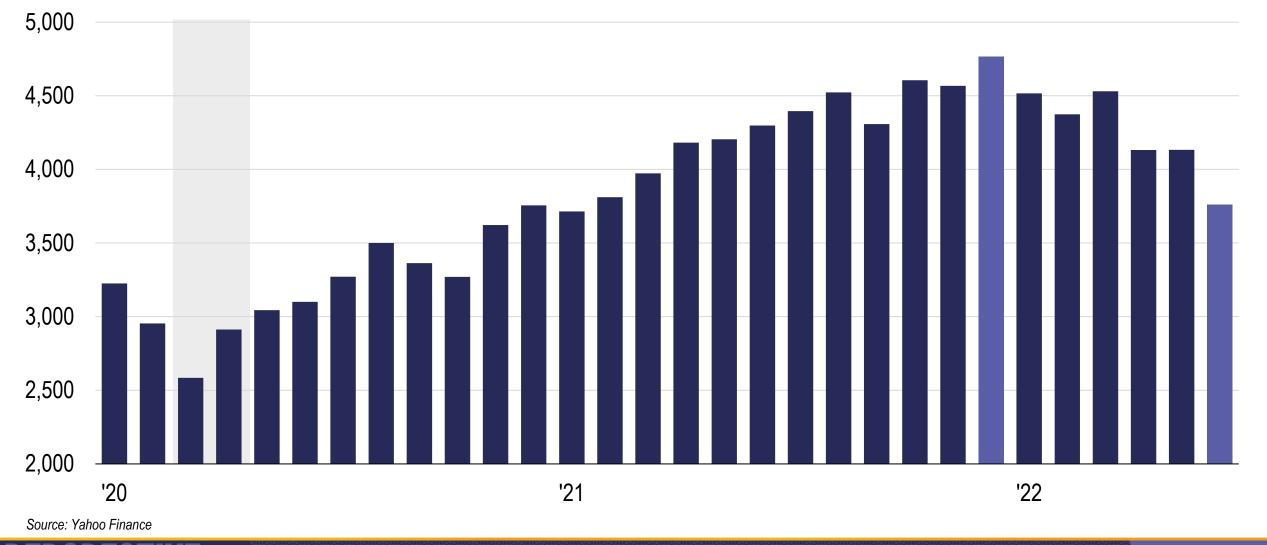




## S&P 500

2022

#### **United States**

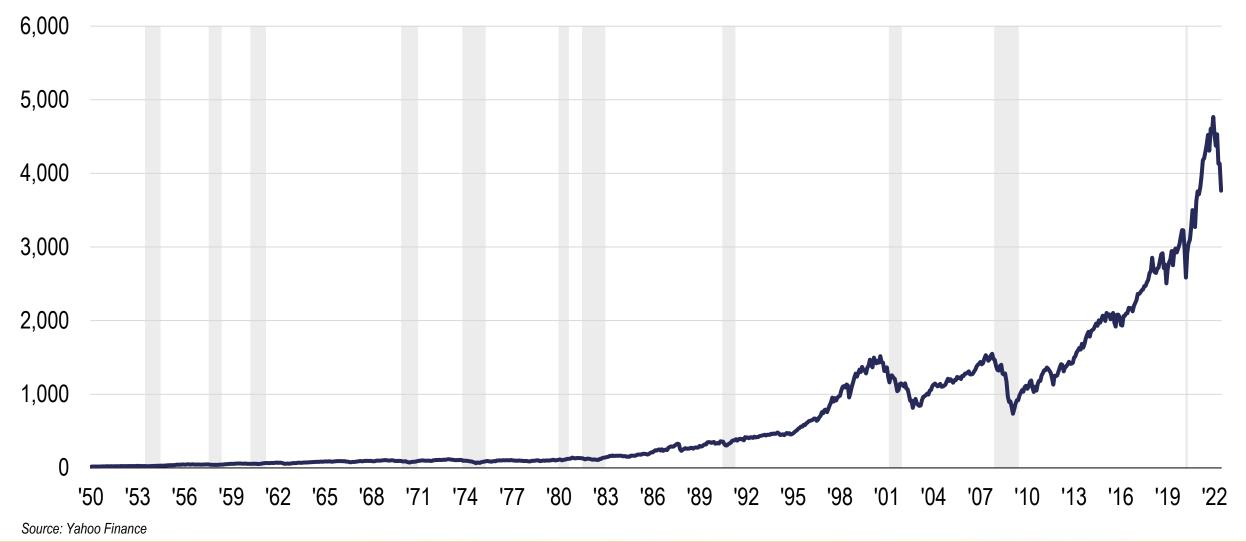




## S&P 500

2022

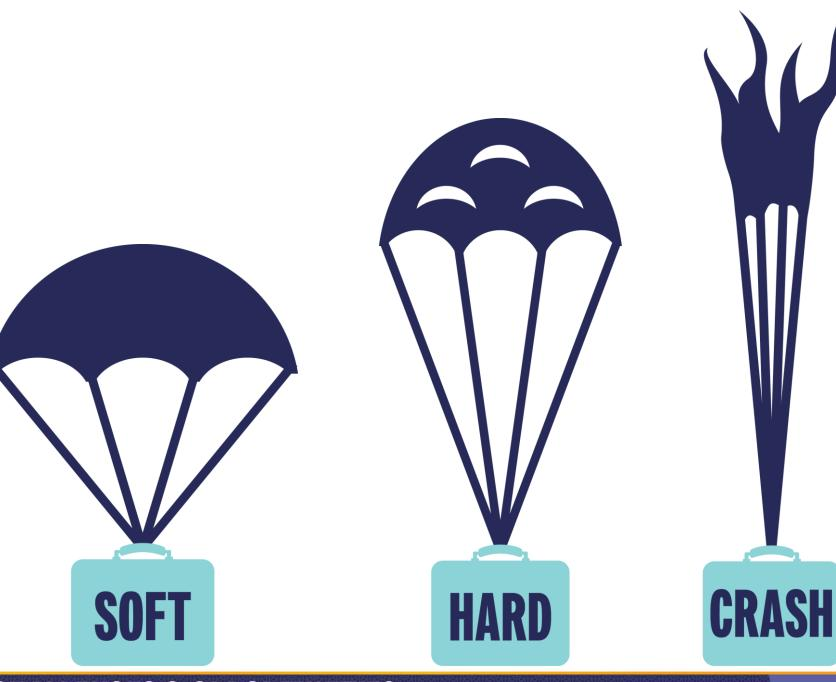
#### **United States**





## RECESSION









#### THE CONFERENCE BOARD

MORE THAN 60% OF **EXECUTIVES SEE A RECESSIONARY PERIOD IN THE NEXT 12 TO 18** MONTHS...AN ADDITIONAL 15% THINK THE REGION IS ALREADY IN A RECESSION.

June 17, 2022 – The Wall Street Journal



## **WSJ** THE WALL STREET JOURNAL.

## ECONOMISTS SEE INTEREST-RATE INCREASES RAISING THE LIKELIHOOD OF RECESSION TO 44% IN COMING 12 MONTHS.

June 19, 2022 – The Wall Street Journal

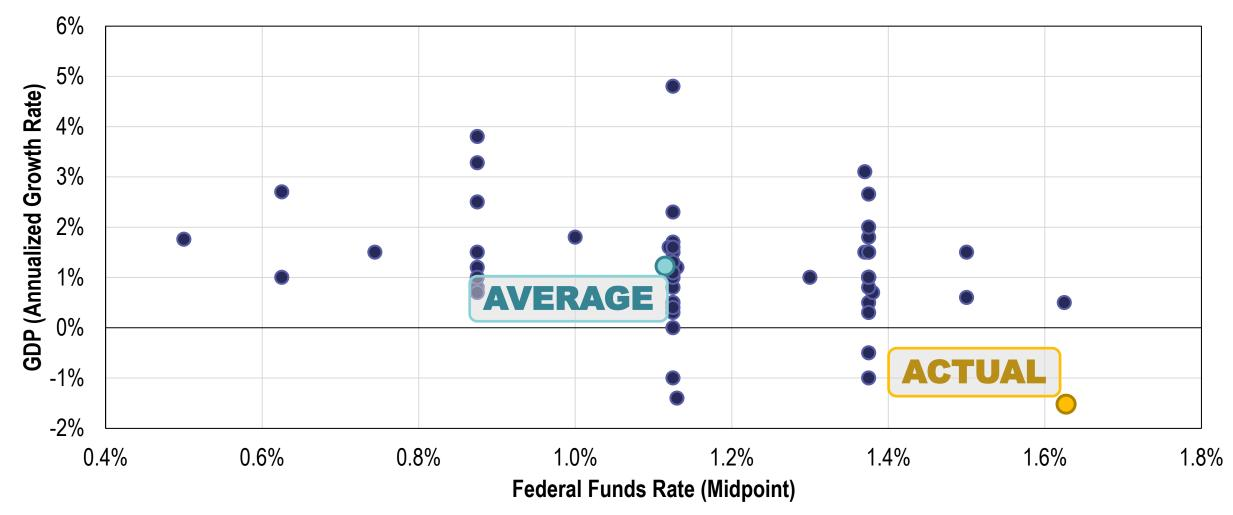
SOUTHERN NEVADA ECONOMY

**CHALLENGES & OPPORTUNITIES** 



## **Economic Forecasting**

#### Federal Funds Rate vs. GDP Growth



SOUTHERN NEVADA ECONOMY

ANALYS

CHALLENGES & OPPORTUNI

Source: The Wall Street Journal. Note: Federal Funds Rate is for June 30, 2022; GDP data is for the first quarter of 2022.

## **Economic Cycles**

### MID

Full Employment Wages Accelerate Profit Margins Peak Inflation Rising Toward Target Modest Imbalances

#### RECESSION

Rising Unemployment Declining Activity Contracting Profits Easing Central Bank Policy

#### LATE

Profit Margins Contract Credit Moderates Tighter Central Bank Policy Inflation Above Target Rising Breadth of Imbalances

#### EARLY

Economic Activity Accelerates Housing Activity Increases Easier Central Bank Policy



## **CHALLENGES & OPPORTUNITIES**

# TOURISM HOUSING LAND WATER TALENT



## **CHALLENGES & OPPORTUNITIES**

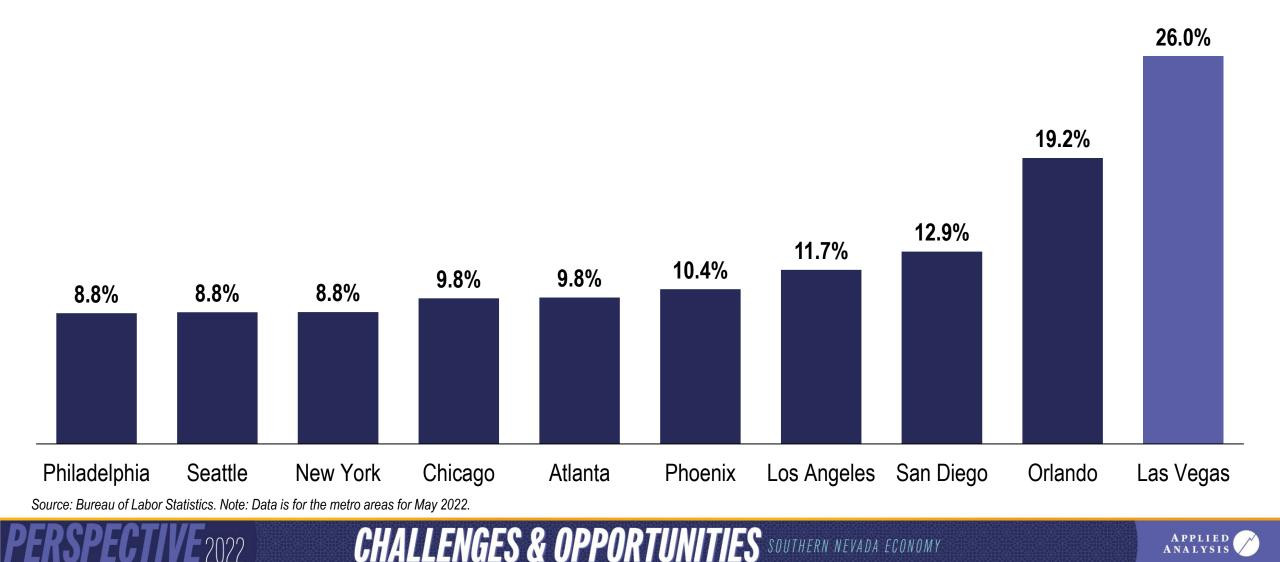
## TOURISM

HOUSING LAND WATER TALENT



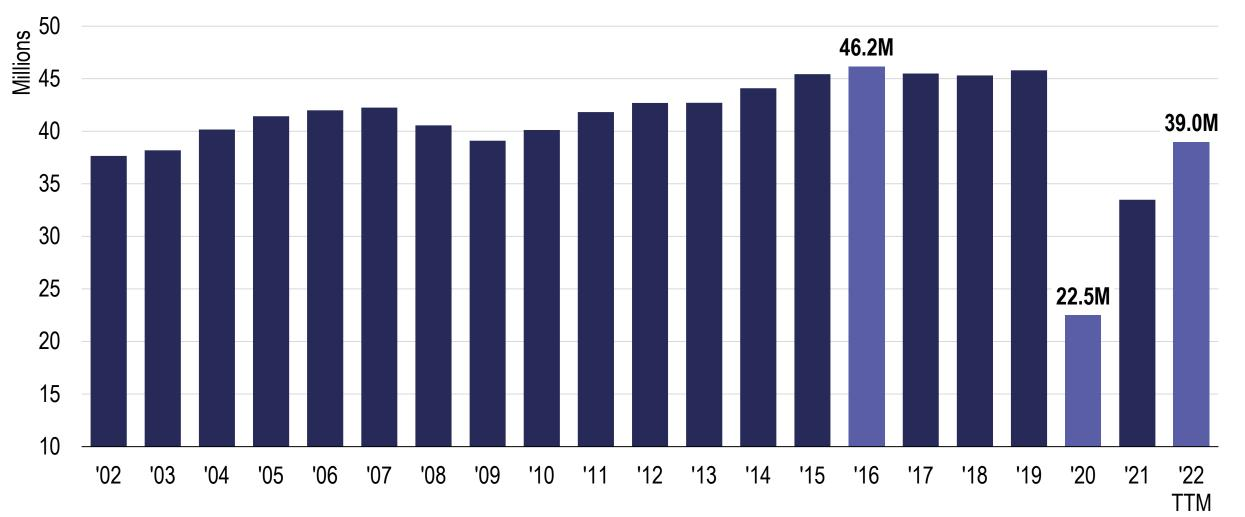
## **Relative Dependence on Tourism**

Leisure and Hospitality Employment Shares by Major Tourism Metro Areas



## **Visitor Volume**

Las Vegas Area



CHALLENGES & OPPORTUNITIES SOUTHERN NEVADA ECONOMY

APPLIED ANALYSIS

Source: Las Vegas Convention and Visitors Authority. Note: 2022 is for the trailing 12-months ending April.



Source: LVCVA

022

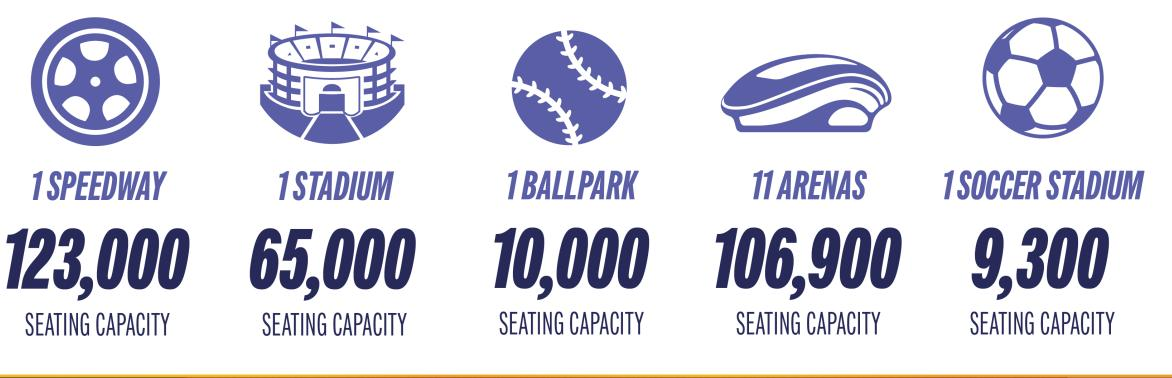




## **Special Events, Sports & Entertainment**



TOTAL SEATING CAPACITY (EXISTING AND UNDER CONSTRUCTION)





# CHALLENGES

- RELIANCE ON TOURISM
- DEPENDENCE ON DISCRETIONARY SPENDING

# **OPPORTUNITIES**

- DIVERSIFY WITHIN THE INDUSTRY
- LEVERAGE EXISTING ASSETS
- BUILD THE INFRASTRUCTURE





# E INDUSTRY DIVE

022





## ູດ Ь XISTING ASS Π

2022



APPLIED ANALYSIS

#### П THEUCTU M **BUILD RASTR** LL





#### Π Ш A 50 1 11

022





### П THE UCTURI R **BUILD RASTR** ĽZ

 $(\mathbf{b})$ 

NO PEDESTRIAN TRAFFIC

2022

CHALLENGES & OPPORTUNITIES SOUTHERN NEVADA ECONOMY

Image Source: Newsweek



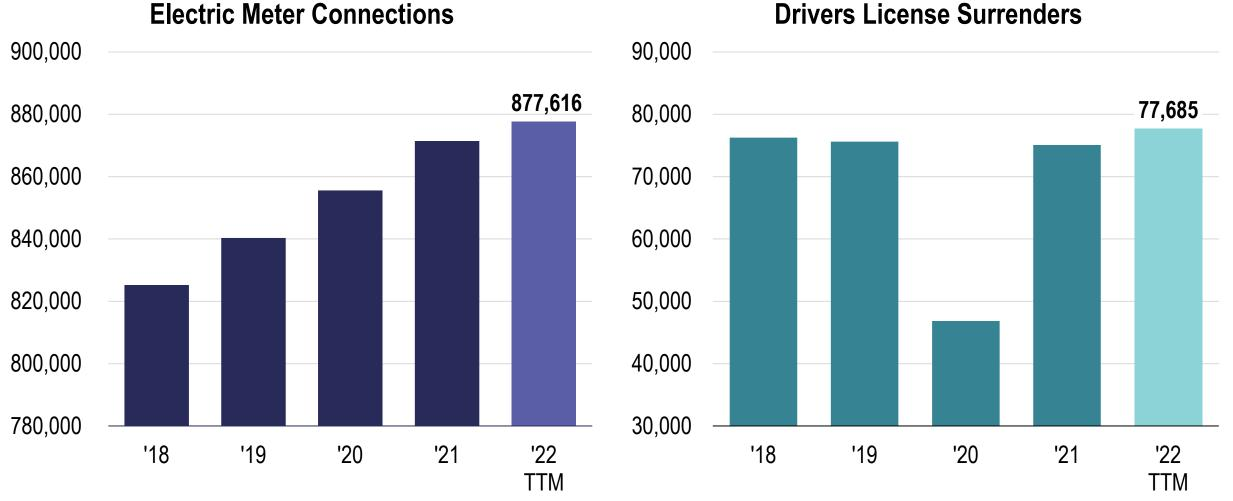
#### **CHALLENGES & OPPORTUNITIES**

# TOURISM HOUSING LAND WATER TALENT



#### **Population Growth Metrics**

#### Southern Nevada



CHALLENGES & OPPORTUNITIES SOUTHERN NEVADA ECONOMY

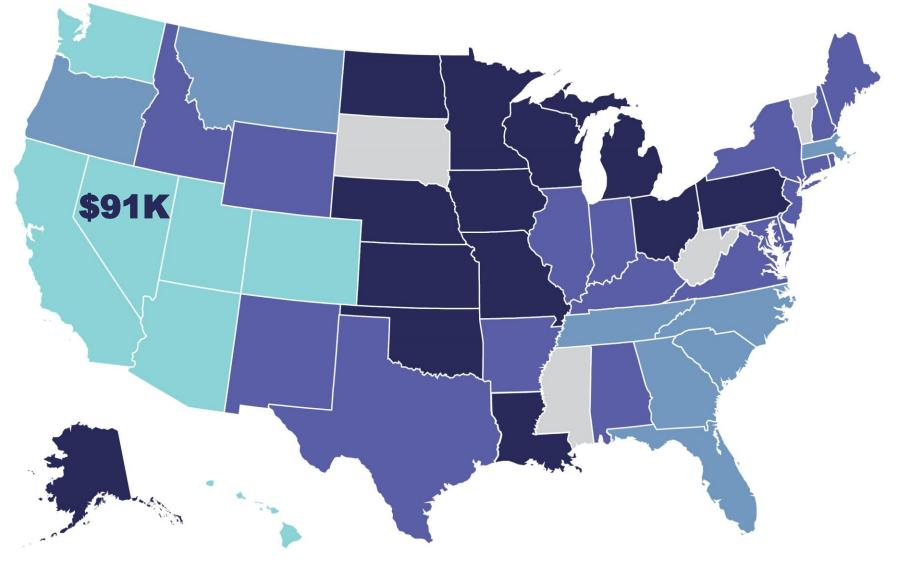
APPLIED ANALYSIS

Source: NV Energy and Nevada DMV.

#### **Average Equity Gain**

Year-Over-Year Growth

\$90,000+
\$60,000 - \$90,000
\$30,000 - \$60,000
\$0 - \$30,000
Insufficient Data



Source: CoreLogic. Note: Data is for the first quarter of 2022.





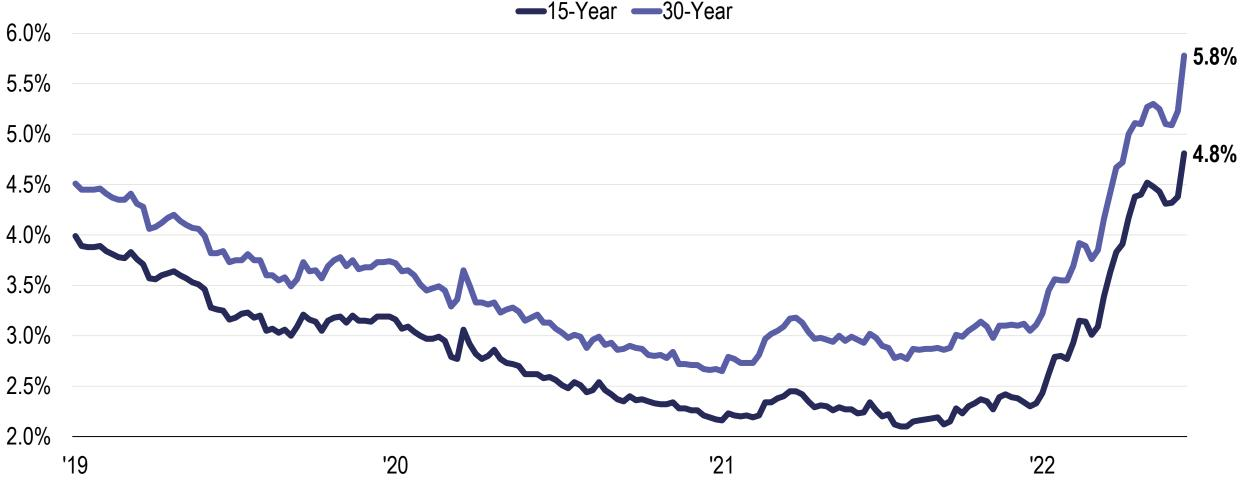
The New York Times

MORTGAGE RATES JUMP TO 5.7%, RISING AT THE FASTEST PACE SINCE 1987.

June 16, 2022 – The New York Times

#### **Mortgage Interest Rates**

Fixed-Rate | Weekly



CHALLENGES & OPPORTUNITIES SOUTHERN NEVADA ECONOMY

APPLIE1 ANALYSI

Source: Freddie Mac

#### **Mortgage Interest Rates**

Fixed-Rate | Monthly



Source: Freddie Mac

2022





#### **Typical Homebuyer Situation**

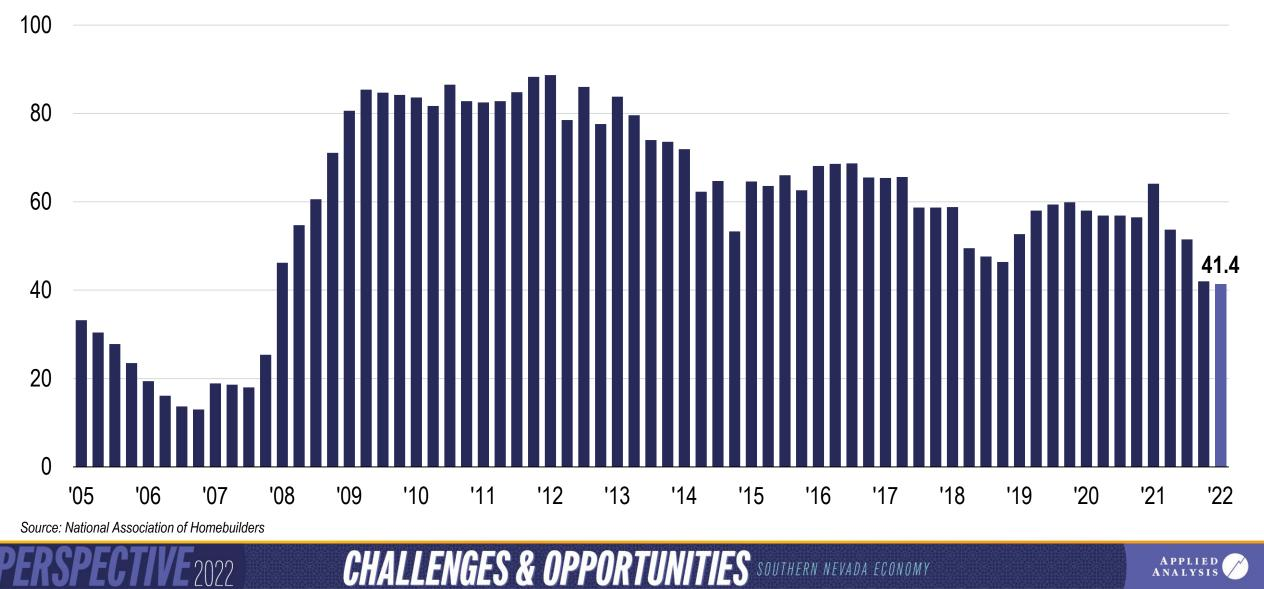
	LAST YEAR	TODAY
Loan Amount	\$400,000	\$400,000
Interest Rate	2.9%	5.8%
Monthly Payment	\$1,665	\$2,347
Monthly Additional Payments	_	+\$682
Annual Additional Payments	-	+\$8,184

2022



#### **Housing Opportunity Index**

Las Vegas MSA



APPLIED ANALYSIS

#### **MEDIAN AGE OF HOME BUYERS**

**CHALLENGES & OPPORTUNITIES** 





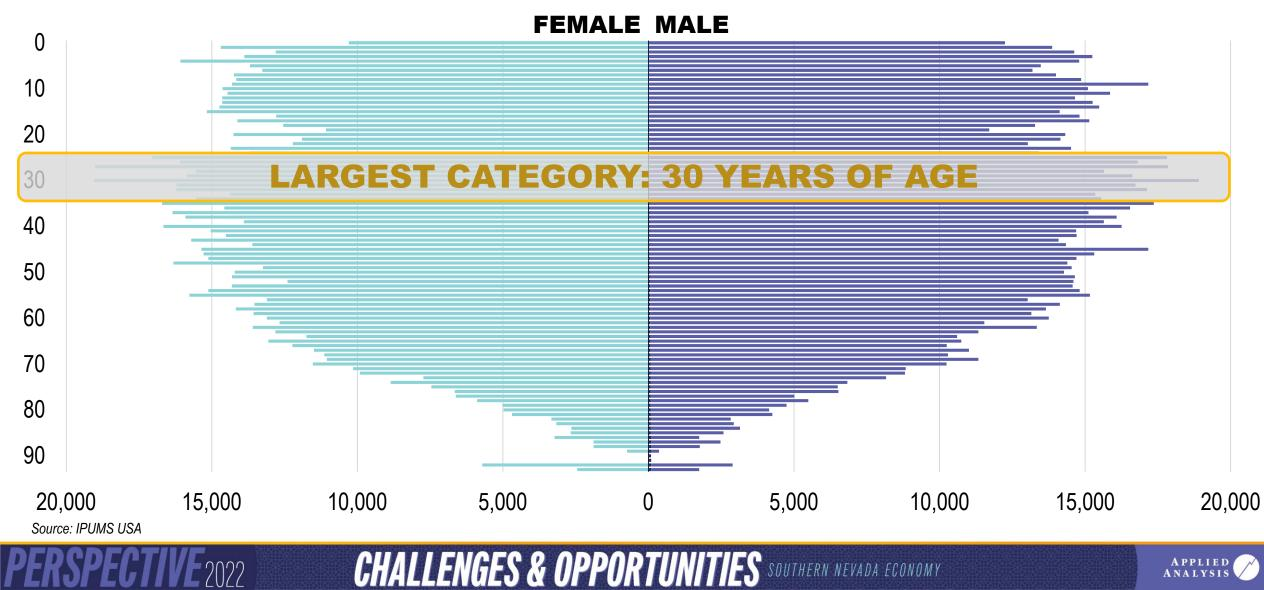
SOUTHERN NEVADA ECONOMY

ANALYSI

Source: NAR

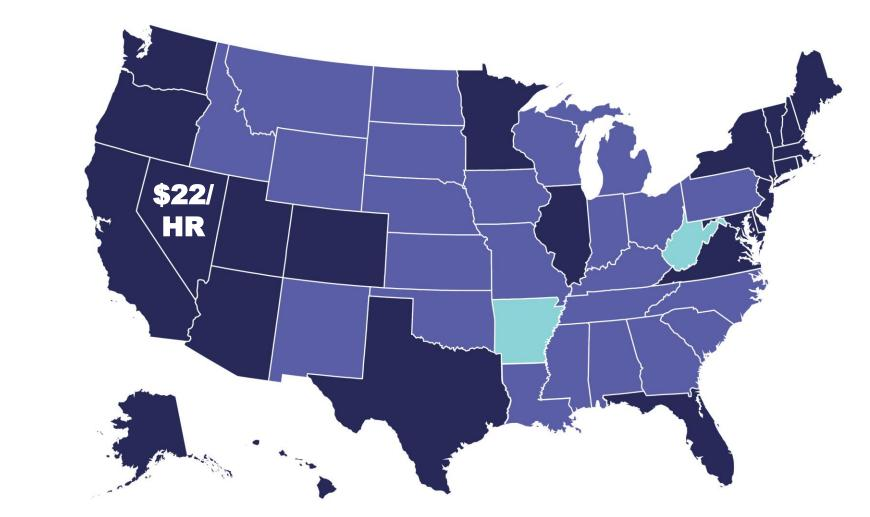
#### **Population by Age Group**

#### Southern Nevada



#### **Affordable Housing**

Hourly Wage Required to Afford a 2-Bedroom Rental Home



Below \$15.00 \$15.00 - \$20.00 Above \$20.00

Source: National Low Income Housing Coalition





# CHALLENGES

- LIMITED AVAILABILITY
- HOUSING AFFORDABILITY
- ELEVATED DEVELOPMENT COSTS



- DEMOGRAPHICS REMAIN FAVORABLE
- AFFORDABLE HOUSING SOLUTIONS
- RAISING THE BAR





# FAVORABLE DEMOGRAPHICS

2022





#### Ш ( Z 6 M 5 5

2022



APPLIED //

# THE BAR

2022





#### **CHALLENGES & OPPORTUNITIES**

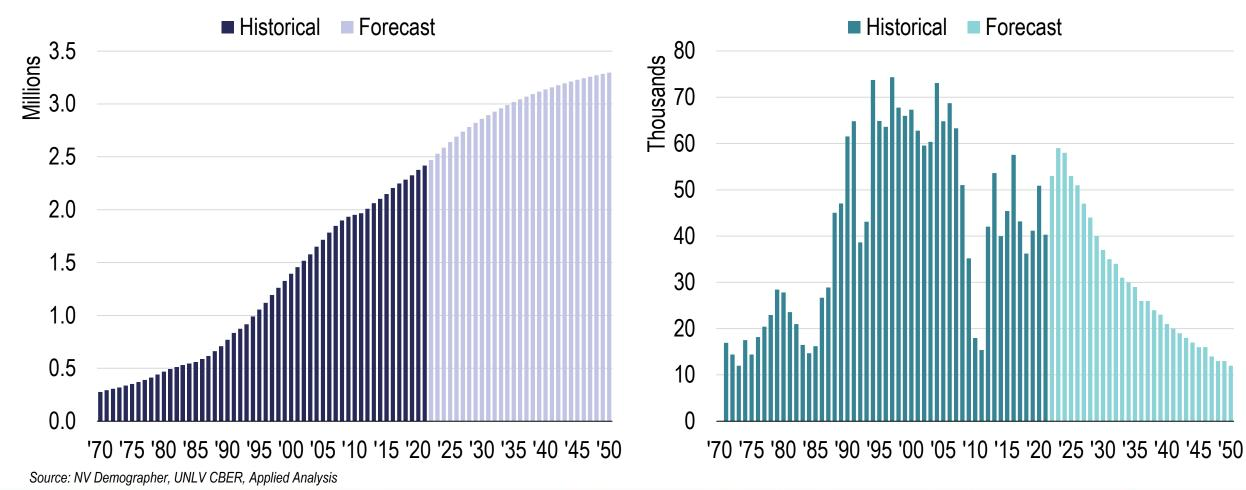
# TOURISM HOUSING LAND WATER TALENT



#### **Population and Incremental Growth**

#### Southern Nevada

Population



CHALLENGES & OPPORTUNITIES SOUTHERN NEVADA ECONOMY

**Incremental Residents** 

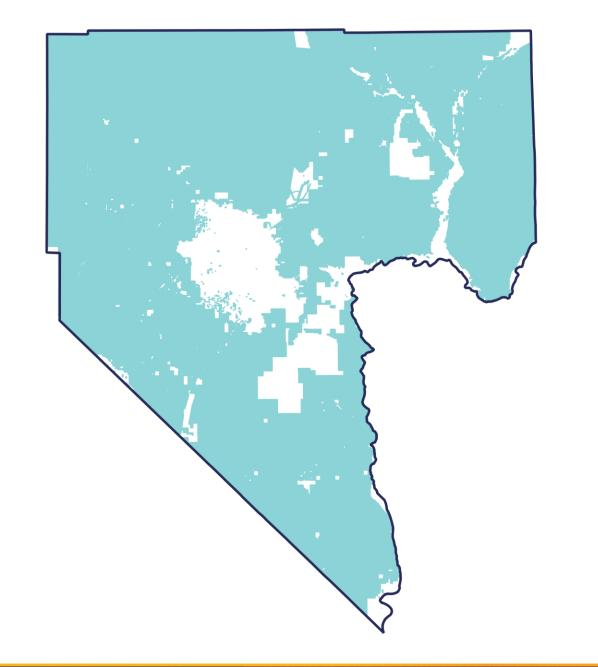




#### **Development Activity**







022

#### Development Activity

#### Federal Vacant Land



#### MSHCP

THE MULTIPLE SPECIES HABITAT CONSERVATION PLAN (MSHCP) IS INTENDED TO CONSERVE A WIDE VARIETY OF SPECIES AND THEIR HABITATS THROUGHOUT THE COUNTY.

September 2021 - Clark County

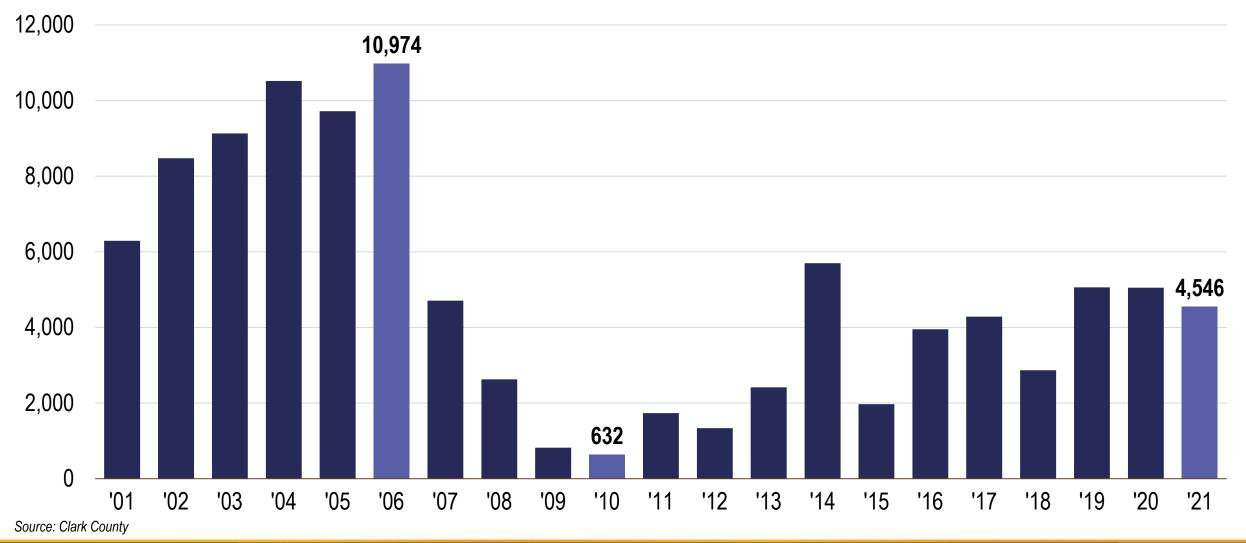
SOUTHERN NEVADA ECONOMY

**CHALLENGES & OPPORTUNITIES** 



#### Land Disturbed (Development Activity)

Number of Acres Disturbed Under the Multiple Species Habitat Conservation Plan (MSHCP)



SOUTHERN NEVADA ECONOMY

APPLIED

ANALYSI

CHALLENGES & OPPORTUNI

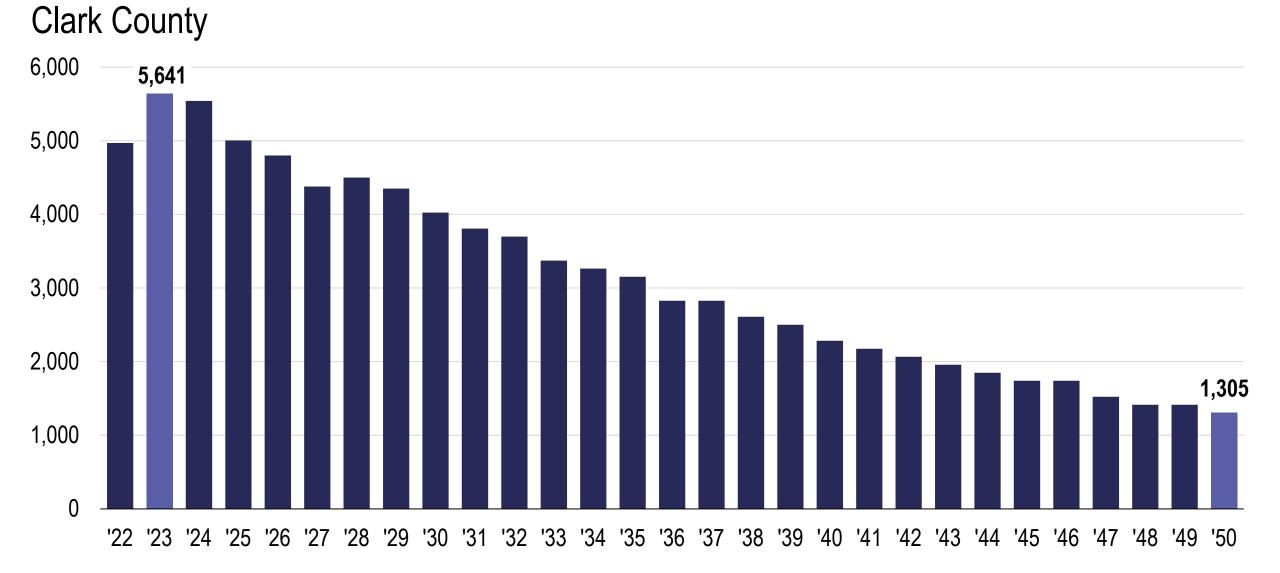
#### Land Disturbed (Development Activity)

Number of Acres Disturbed Under the MSHCP



ANALYSI

#### **Future Land Demanded Annually (Acres)**



<u>SOUTHERN NEVADA ECONOMY</u>

APPLIED

ANALYSI

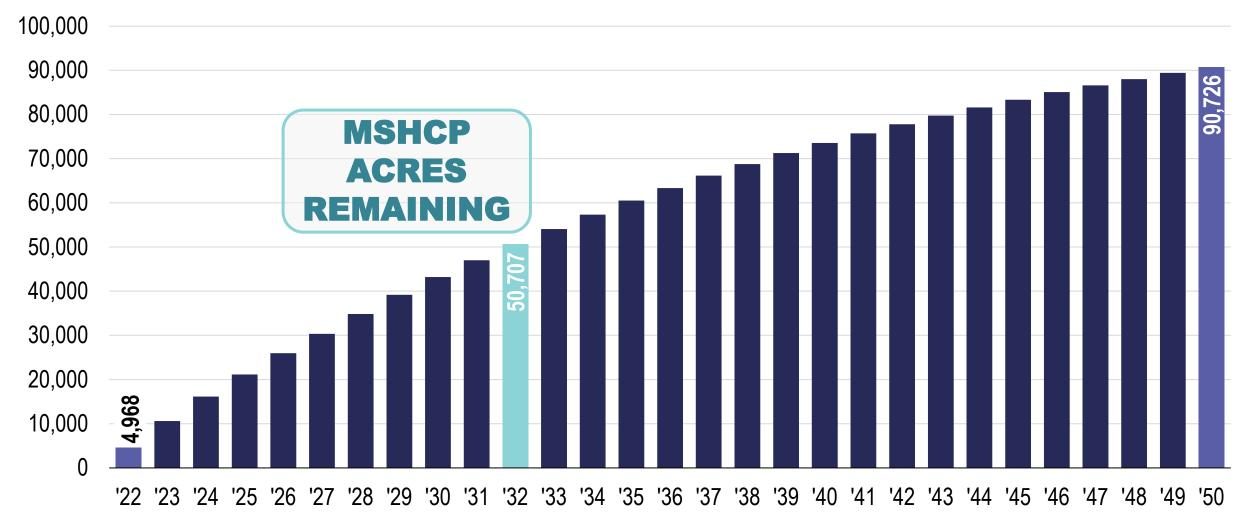
**CHALLENGES & OPPORTUNITIES** 

2022

#### **Future Land Demanded Cumulatively**

#### Clark County | Gross Acres

2022



SOUTHERN NEVADA ECONOMY

APPLIED

ANALYSI

**CHALLENGES & OPPORTUNITIES** 

#### 11 Years

THE MARKET'S ABILITY TO MEET FUTURE DEMAND WILL BE LIMITED BY THE SUFFICIENCY OF VACANT DEVELOPABLE PROPERTY... CLARK COUNTY HAS APPROXIMATELY 11 YEARS OF EFFECTIVE LAND AVAILABILITY REMAINING.

SOUTHERN NEVADA ECONOMY

**CHALLENGES & OPPORTUNITIES** 

Source: Applied Analysis and Southern Nevada Home Builders Association

ANALYS

# CHALLENGES

- LAND AVAILABILITY
- LAND PRICING
- LAND LIMITATIONS

# **OPPORTUNITIES**

• FEDERAL LAND BILLS

- AMENDING THE MSHCP
- RETHINKING DEVELOPMENT DENSITIES



# ERAL BILLS **AND**

2022





# 5 ERAL BILL **FEDI AND**



# AMENDING THE MSHCP



#### $\mathcal{D}$ Π SN ш 11

2022





#### **CHALLENGES & OPPORTUNITIES**

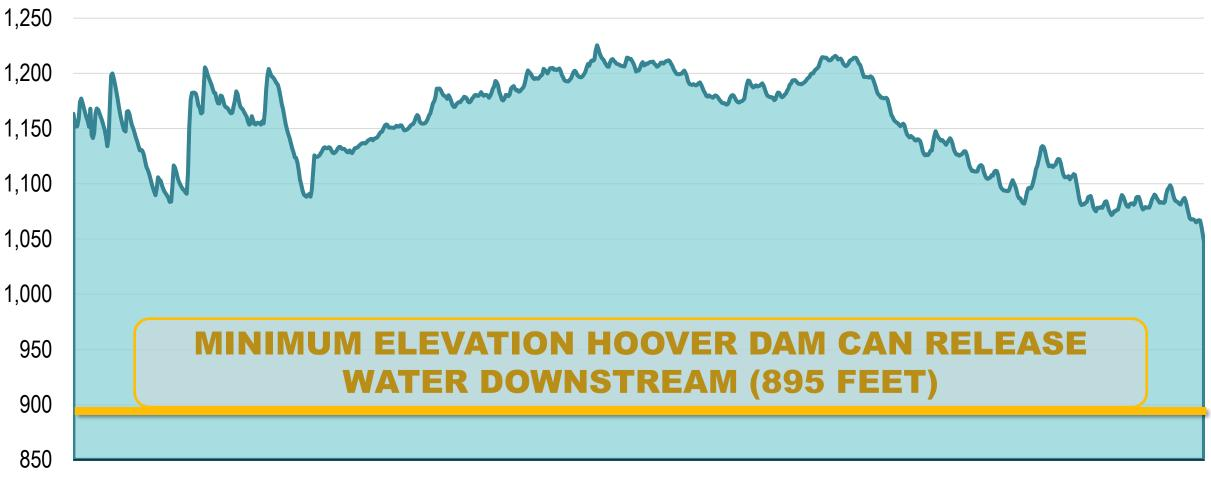
# TOURISM HOUSING LAND WATER TALENT





#### Lake Mead Water Level

#### In Feet



'50 '52 '54 '56 '58 '60 '62 '64 '66 '68 '70 '72 '74 '76 '78 '80 '82 '84 '86 '88 '90 '92 '94 '96 '98 '00 '02 '04 '06 '08 '10 '12 '14 '16 '18 '20 '22

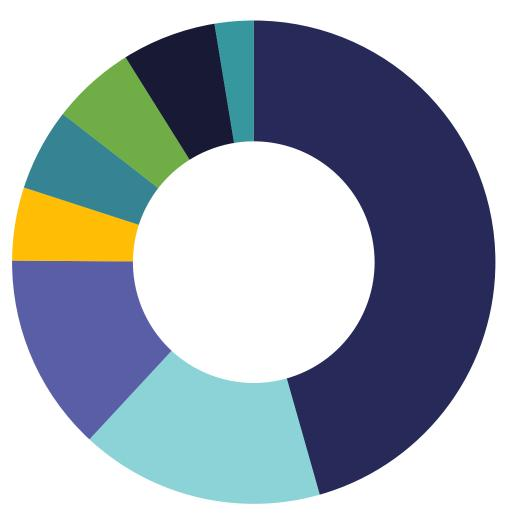
ANALYS

CHALLENGES & OPPORTUNITIES SOUTHERN NEVADA ECONOMY

Source: Bureau of Reclamation

#### **Municipal Metered Use**

#### Southern Nevada



Source	Share
Residential (Single Family)	45.6%
Residential (Multi Family)	16.3%
Commercial/Industrial	13.2%
Resorts	4.9%
Golf Courses	5.5%
Schools/Govt/Parks	5.6%
Common Areas	6.3%
Other	2.6%

Source: SNWA

022



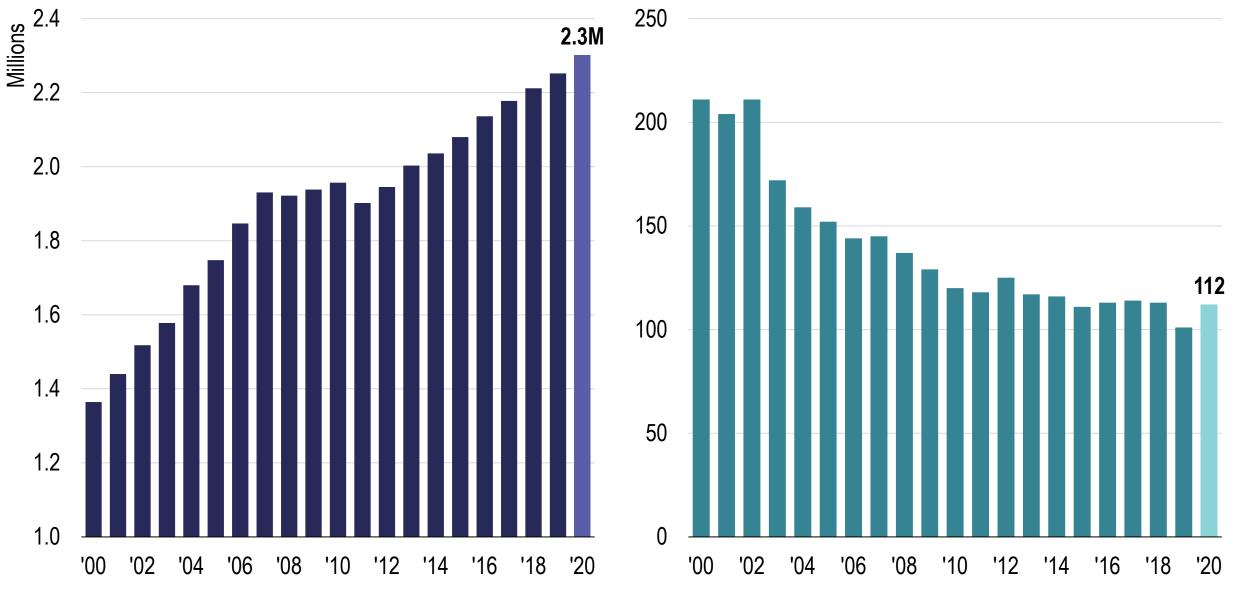


#### **SNWA** Population



SOUTHERN NEVADA ECONOMY

APPLIED ANALYSIS



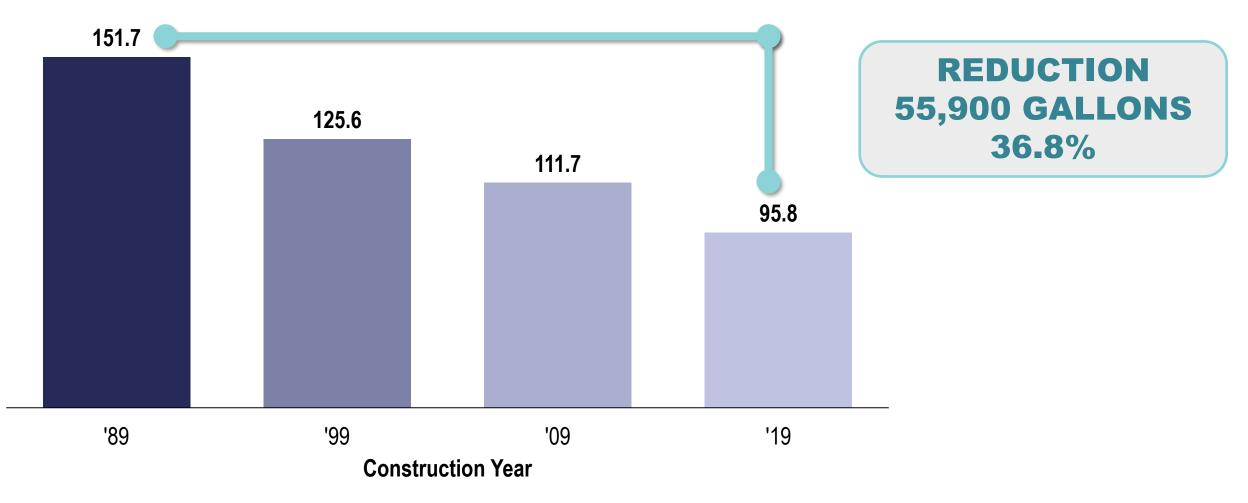
**CHALLENGES & OPPORTUNITIES** 

Source: SNWA

2022

#### **Annual Residential Water Use**

By Construction Year In 1,000 Gallons



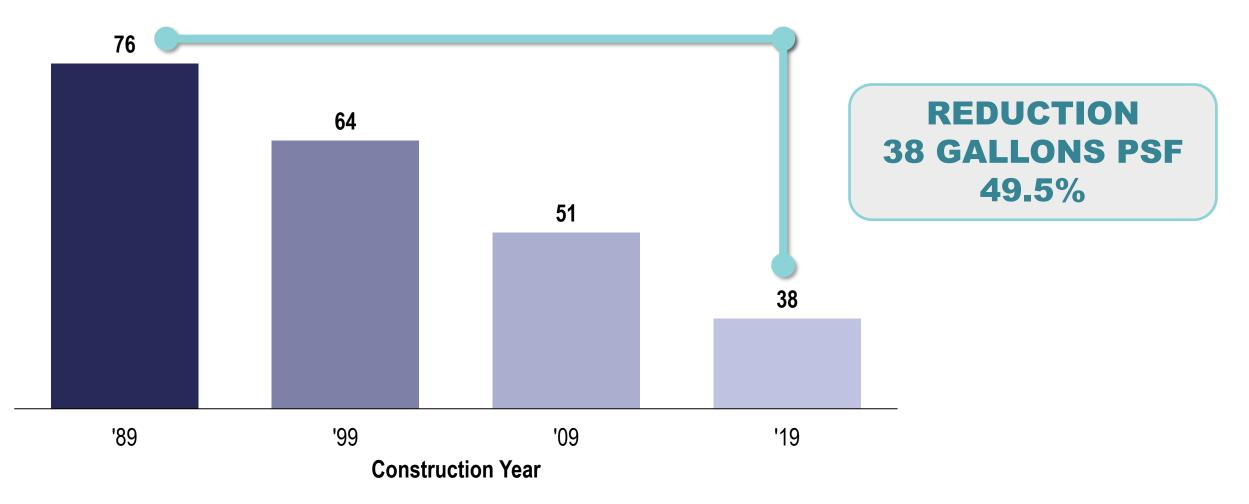
Source: Applied Analysis and SNHBA

CHALLENGES & OPPORTUNITIES SOUTHERN NEVADA ECONOMY

ANALYSI

#### **Annual Residential Water Use**

By Construction Year Per Square Foot (PSF)

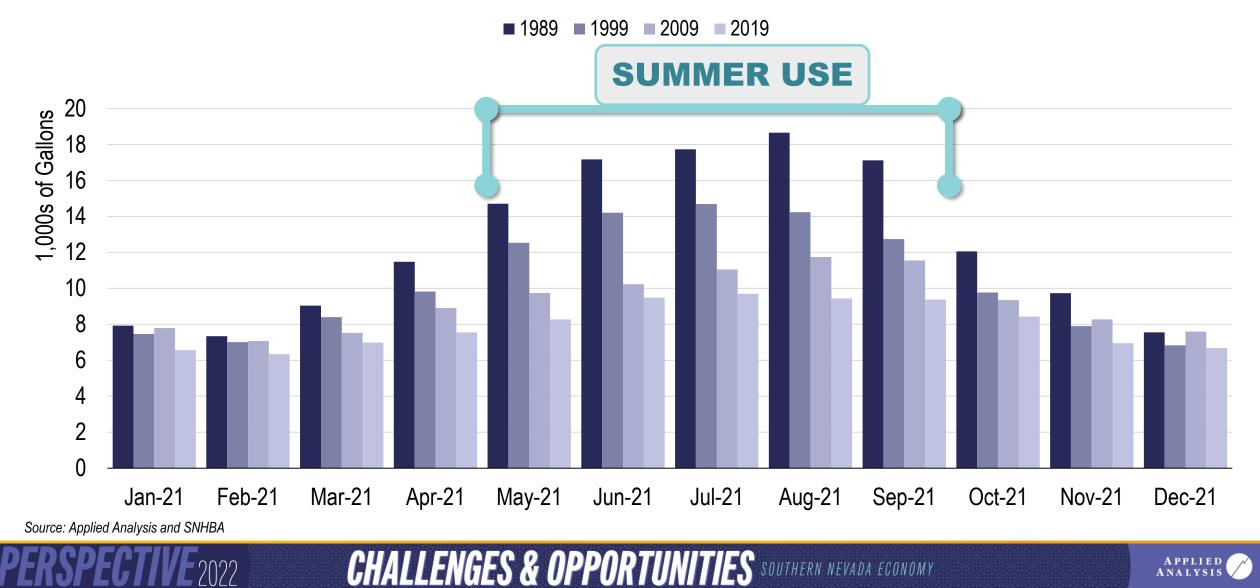


Source: Applied Analysis and SNHBA



#### **Seasonality of Water Use in 2021**

By Month and Year of Construction (Average)



### CHALLENGES

## **OPPORTUNITIES**

- LONG-TERM WATER AVAILABILITY
- SUSTAINABLE GROWTH

- CONSERVING AND CONVERTING
- SUSTAINABLE DEVELOPMENT





# CONSERVING AND CONVERTING

1022



Image Source: SNWA



#### 11 Z ELOPMEI ш Ш SUS1 DEVE

2022





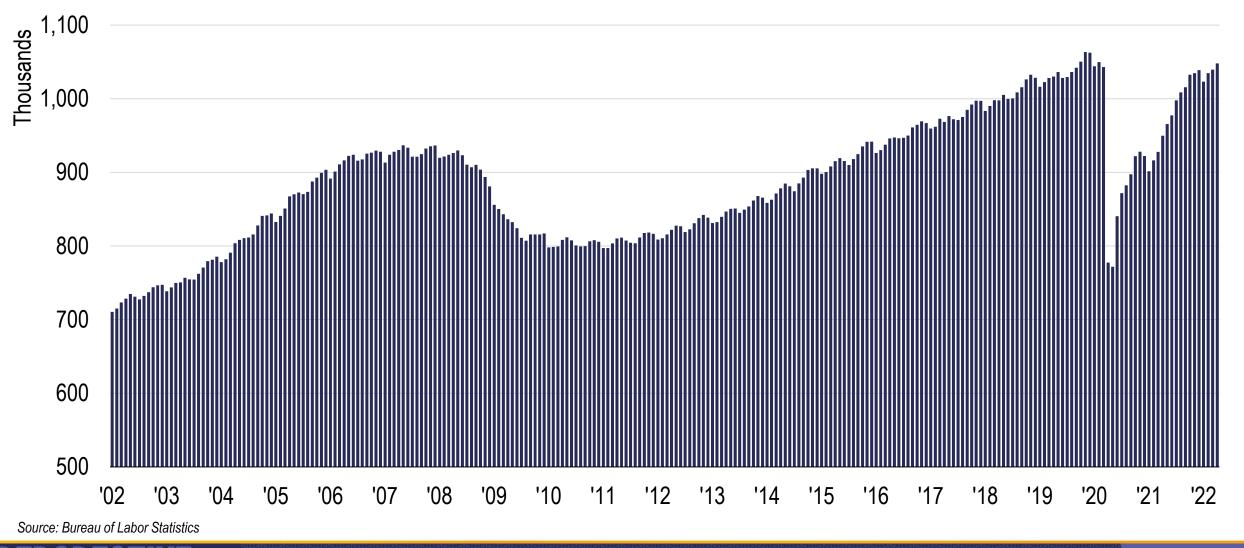
#### **CHALLENGES & OPPORTUNITIES**

### TOURISM HOUSING LAND WATER TALENT



#### Employment

#### Las Vegas MSA



SOUTHERN NEVADA ECONOMY

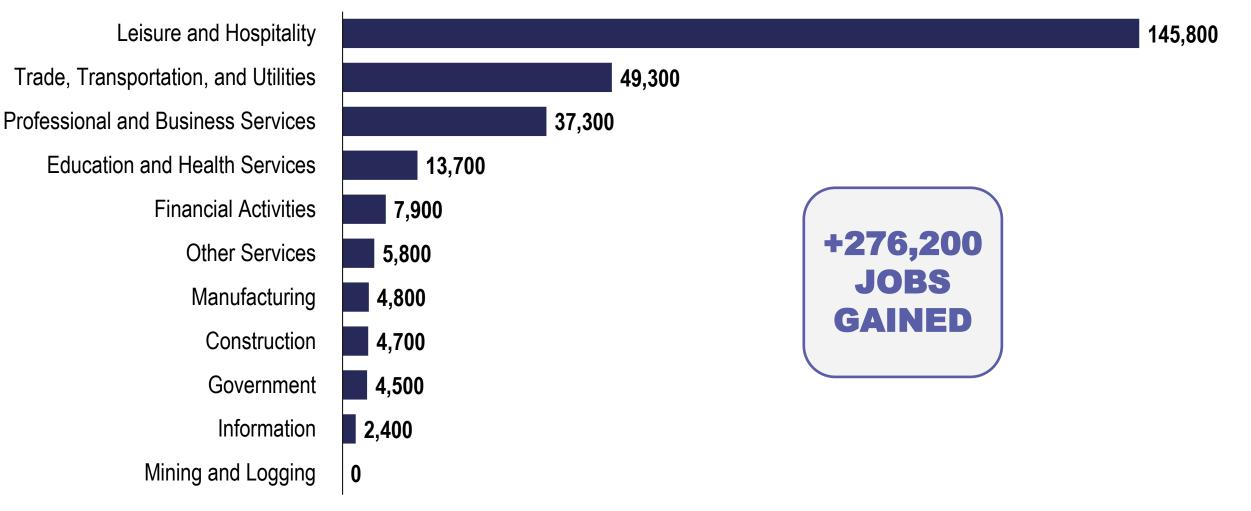
APPLIED

ANALYSIS

CHALLENGES & OPPORTUNIT

#### **Employment Growth by Sector**

#### Las Vegas MSA | Trough vs. Today

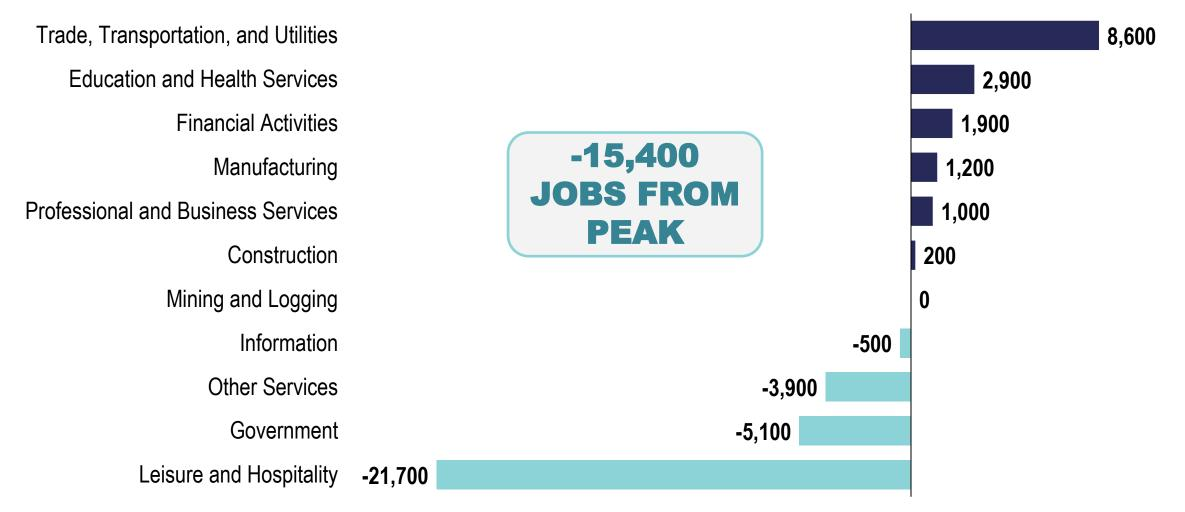


Source: Bureau of Labor Statistics



#### **Employment Growth by Sector**

#### Las Vegas MSA | Peak vs. Today



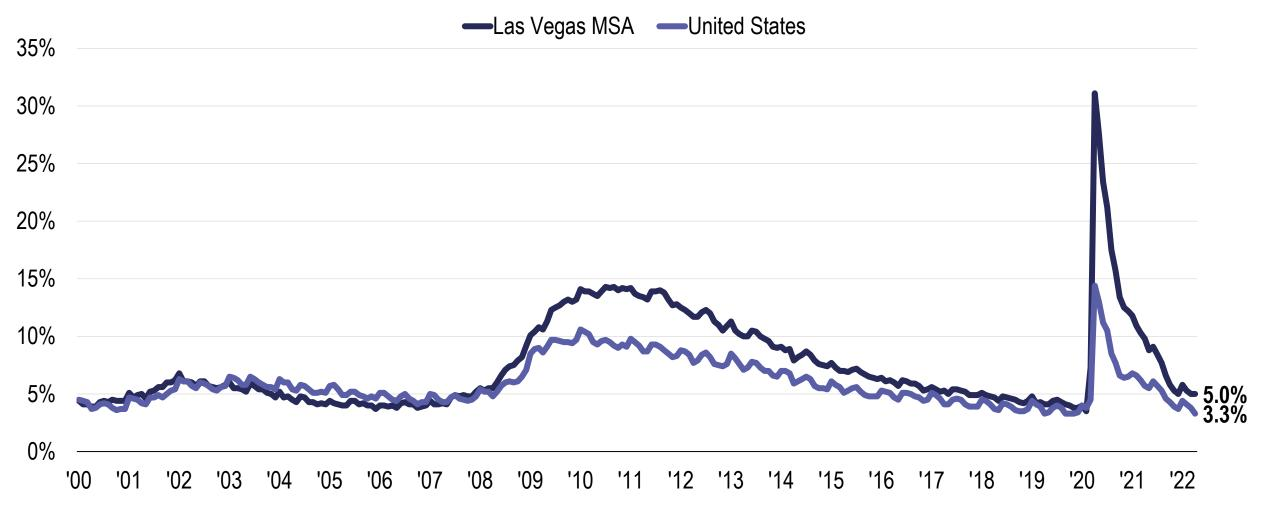
Source: Bureau of Labor Statistics





#### **Unemployment Rate**

#### Las Vegas MSA vs. United States



Source: Bureau of Labor Statistics





#### SINGLE MOST IMPORTANT CHALLENGE FACING SMALL BUSINESSES

#### HIRING/RETAINING QUALIFIED EMPLOYEES



Source: Nevada State Bank 2022 Small Business Survey



#### LABOR FORCE PARTICIPATION

64.1% PRE-COVID **60.1%** TODAY

#### -42,300 LOSS IN LABOR FORCE

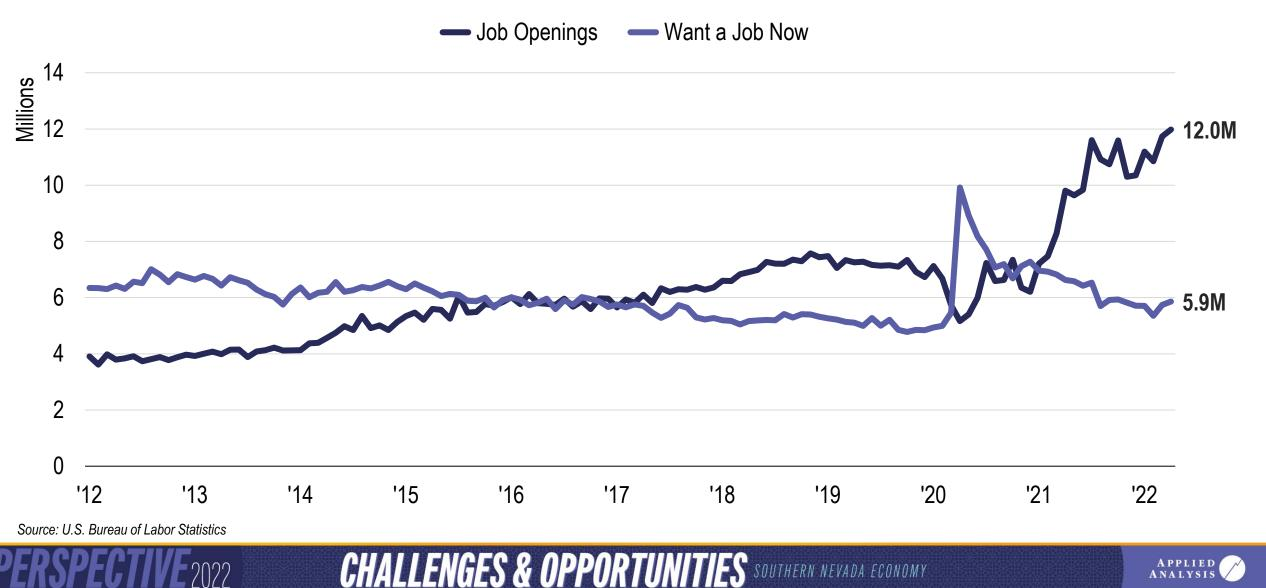
Source: Bureau of Labor Statistics





#### **Job Openings vs. Seeking Employment**

**United States** 



#### Labor Force Shortage

Durable Goods Manufacturing

Wholesale and Retail Trade

**Financial Activities** 

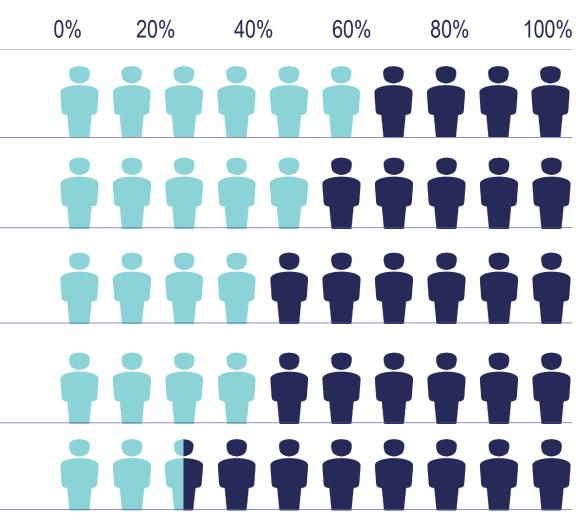
Leisure and Hospitality

Professional and Business Services

Source: U.S. Chamber of Commerce. Note: Data is for the United States for April 2022.

& OPPOR

#### **UNFILLED JOB OPENINGS**



SOUTHERN NEVADA ECONOMY



### CHALLENGES

## **OPPORTUNITIES**

- LACK OF WORKERS
- LACK OF TALENT

- WORKFORCE DEVELOPMENT
- INFRASTRUCTURE
- EDUCATION





## **WORKFORCE** DEVELOPMEN

2022



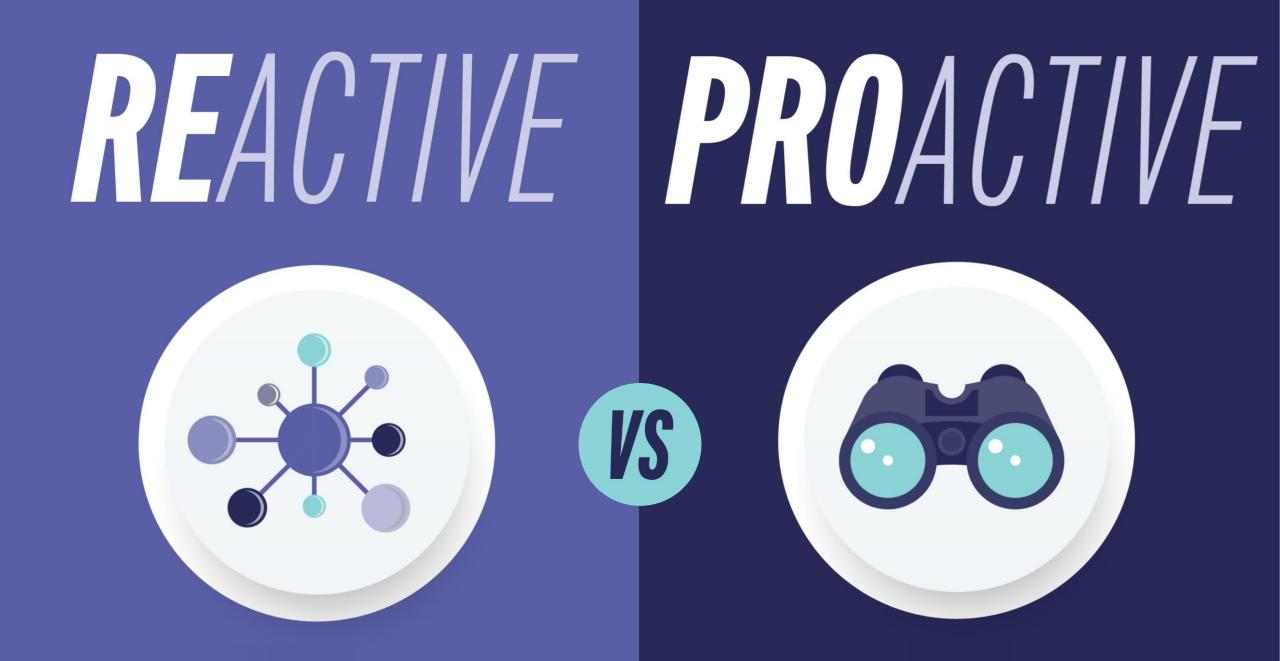
# INFRASTRUCTURE

2022



## EDUCATION







#### THERE IS DIFFERENCE BETWEEN WHERE WE HAVE BEEN...





#### **...AND WHERE** WE ARE HEADED







